


# ANNUAL REPORT

MONTANA DEPARTMENT OF LIVESTOCK Montana Veterinary Diagnostic Laboratory

# **Mission Statement**

To serve the State of Montana by providing high quality, accurate, financially accessible and timely veterinary diagnostic testing, results and consultation; to assist state animal health officials in the diagnosis, control, and prevention of animal disease; and to contribute to state and national efforts to protect both animal and public health.



FISCAL YEAR July 1, 2020 through June 30, 2021

# TABLE OF CONTENTS

Director's Statement	
MVDL Personnel	4
Budget and Funding	
NAHLN Partnership	
Accession and Testing Demographics	
Rabies Summary	8
Brucella Summary	
Proficiency Testing	10

#### Laboratory Testing Data by Section

Serology	11
Virology	12
Microbiology	14
Molecular Diagnostics (PCR)	15
Clinical Pathology	
Histology	
Pathology	

# LAB DIRECTOR'S STATEMENT

he 2021 fiscal year was challenging for many individuals and businesses across the state as a result of the SARS-CoV-2 pandemic. Despite these challenges, the MVDL was able to maintain its full suite of diagnostic testing services with no impact on operational throughput. I am very proud of our dedicated staff at the MVDL and thankful for the excellent supporting staff in other branches of the Department of Livestock that made this possible. This report contains a summary of test data from all sections of the Montana Veterinary Diagnostic Laboratory with the exception of the Montana Central Milk Laboratory.

Over the course of FY21, the MVDL expanded its role in supporting the broader mission of Public Health for the State of Montana. Throughout the fall/winter season of FY21, the MVDL performed over 8000 tests for Chronic Wasting Disease (CWD) on behalf of Montana Fish Wildlife and Parks and Montana hunters. This was our first year performing CWD testing and we were extremely pleased with the success in bringing these operations online and our ability to provide timely results. During the majority of FY21, MVDL also provided indirect support for the State's SARS-CoV-2 testing response by way of lending a high-throughput sample extraction unit to the Department of Public Health's central testing lab in Helena. This allowed DPH to immediately increase testing throughput for the State's SARS-CoV-2 testing program.

The Montana Veterinary Diagnostic Lab spent a significant amount of time in FY21 preparing to offer a number of new diagnostic tests which will be made available in July of 2021. A new Bovine Viral Diarrhea Virus (BVDV) SNAP test will significantly reduce turnaround time on single-animal testing for this virus and is more affordable than our current BVDV PCR test. An Equine Viral Arteritis (EVA) virus neutralization test will be offered and we are also making available a *Giardia* SNAP test that is USDA approved and will cost approximately half of our currently offered *Giardia* ELISA test. Additionally, we will be offering an ELISA-based ruminant pregnancy test and a *Coxiella burnetii* (Q-Fever) ELISA. MVDL also now has USDA approval to perform a Rabbit Hemorrhagic Disease Virus-2 PCR test for surveillance and confirmatory purposes.

Other tests currently in development at MVDL include a *Micoplasma bovis* PCR test, a *Coxiella/ Chlamydophila* PCR test, and a *Clostridium perfringens* Typing PCR test. These PCR tests will be offered once development and verification are completed. All new MVDL test offerings are a result of feedback received from our clients and technical input from our in-house expert veterinary microbiologist, Dr. Erika Schwarz-Collins.

As we head into FY2022, we will continue to evaluate and improve our business operations with a focus on delivering timely and accurate results, customer service, and ease of use for our clients. We would like to thank all our clients for their continued business and look forward to providing your diagnostic testing needs in the future.

Sincerely,

Gregory Juda, PhD Lab Director Montana Veterinary Diagnostic Laboratory

## DIAGNOSTIC LAB STAFF FY2021

#### Administration

Gregory Juda, PhD	Lab Director
Steve Smith, DVM, DACVP	Lead Veterinary Pathologist
Jonathon Sago, DVM, DACVP	Veterinary Pathologist
Erika Schwarz-Collins, DVM, MPH, PhD	Veterinary Microbiologist

#### **Administrative Support**

Tess Moore	Quality Manager
Cathy Ortega	Front Office
Michelle Reynolds	Front Office
Lauren Larios	Pathology/Administrative Assistant

#### **Clinical Pathology**

Cecilia Esparza, CLS	Clinical Laboratory Technologist
Katie Arenas	Technician

#### Histology

Dan Zou, PhDTechr	nician
-------------------	--------

#### Microbiology

Kaylee Krantz	chnician
Colleen Matzke, MS Te	chnician

#### **Milk Laboratory**

Julie Armstrong	Technician
Erin Burns	

#### **Molecular Diagnostics**

Aracely Ospina-Lopez, MS	Technician
Daniel Arenas, MS	
Duffici / (reflus), (vis	Teenneidi

#### Serology

Antonio Fuentes Sanchez	
Diana Durnal	

#### Virology

Sarah HorakT	echnician
Brian Eilers, MS T	echnician

Fig. 2—Stacked Rocks (Pexels.com)

## BUDGET AND FUNDING

ontana Veterinary Diagnostic Laboratory (MVDL) is funded by multiple sources including fee income from tests performed, Montana State General Funds, Montana State Special Revenue (livestock head tax), and federal grant funds. Fee income of approximately 50% is typical for state-run diagnostic test laboratories across the country.

Although a substantial portion of MVDL's budget is supplied by fee income, the State of Montana, the livestock industry, and the National Animal Health Laboratory Network (NAHLN) are also significant contributors to funding annual lab operations and allow the laboratory to better fulfill our mission and serve Montana. The following graph and table detail the sources and amounts contributed to our operational budget for FY2021.

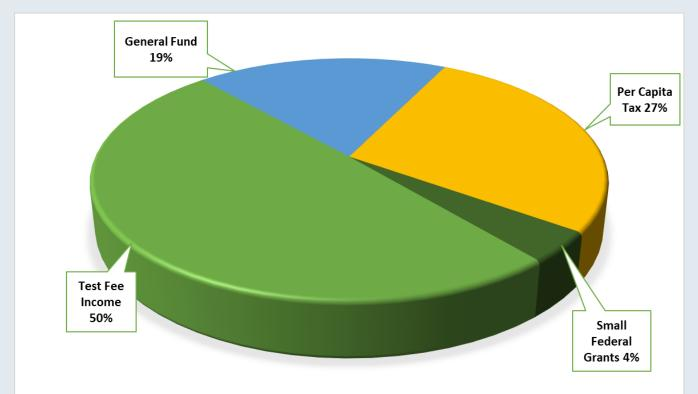


Fig. 3—MVDL Funding categories

2021 Fiscal Year Lab Funding Sources	
Test Fee Income	\$1,600,708
General Fund	\$605,718
Per Capita Tax	\$889,418
Small Federal Grants	\$131,000
Total Operational Budget	\$3,226,844

## NAHLN MEMBER LAB

ontana Veterinary Diagnostic Lab (MVDL) is a member of the National Animal Health Laboratory Network (NAHLN), a nationwide consortium of animal diagnostic labs coordinated by the US Department of Agriculture. The purpose of NAHLN is to support US animal agriculture by supporting early detection, rapid response, and appropriate recovery from high-consequence animal diseases.

As a member lab, the MVDL receives federal grant money on an annual basis to support the purchase of critical infrastructure including equipment, training, and/or supplies. This funding has been critical to MVDL operational capabilities via the purchase of equipment utilized within the Molecular Diagnostics and Pathology lab sections and most recently for chronic wasting disease testing. The MVDL has the capability to perform NAHLN testing for nine different high impact animal diseases including:

- Foot and Mouth Disease
- Classical Swine Fever
- Vesicular Stomatitis
- Avian Influenza (IAV-A)
- Swine Influenza (IAV-S)
- Pseudorabies
- Newcastle Disease (Avian Paramyxovirus)
- African Swine Fever
- Chronic Wasting Disease

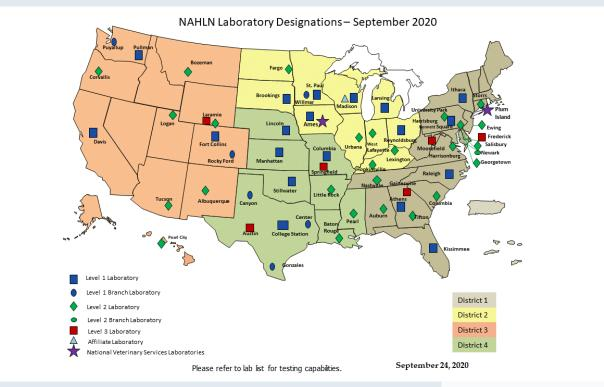
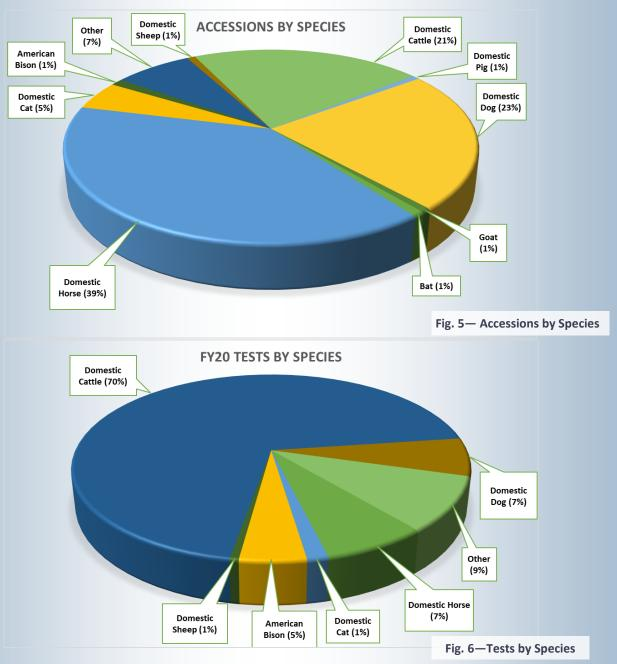


Fig. 4—NAHLN map (USDA)

## A C C E S S I O N A N D T E S T I N G D E M O G R A P H I C S F Y 2 1

n accession is a specimen or group of specimens from either a single animal or a herd, belonging to one owner, from a single submitter. Accessions are sometimes referred to as cases. Multiple individual tests may be performed on a single accession or specimen. The following graphs represent the percentage of accessions and total tests performed by species with domestic cattle representing the highest percentage of our testing. A comparison of FY20 and FY21 accession and testing numbers is provided



#### Year-Over-Year Accessions and Testing Data:

	FY2020	FY2021
<b>Total Accessions</b>	18,913	19,710
Total Tests	171,613	191,438

## FY21 RABIES SUMMARY

ne critical public health function of the Montana Veterinary Diagnostic Laboratory (MVDL) is rabies testing within the State of Montana. During Fiscal Year 2021, 13 bats and three skunks tested positive. The majority of rabies testing in bats and identification of positive samples occurs during warmer months, when bats are more active. Causes of an unsuitable test result typically involve lack of an appropriate anatomic test sample (brain stem and cerebellum) or decomposition of the tissue to be tested.

Species	Negative	Positive	Unsuitable	Total
Bat	131	13	22	166
Black Bear	1	0	0	1
Brown Bear (Grizzly)	1	0	0	1
Bushy-tailed Woodrat	2	0	0	2
Cottontail Rabbit	1	0	0	1
Coyote	2	0	0	2
Domestic Cat	88	0	2	90
Domestic Cattle	8	0	0	8
Domestic Dog	105	0	2	107
Domestic Goat	5	0	0	5
Domestic Horse	7	0	0	7
Fox	4	0	0	4
Gray Wolf	1	0	0	1
Mountain Lion	0	0	1	1
Raccoon	8	0	1	9
Squirrel	4	0	0	4
Striped Skunk	10	3	1	14
Total	378	16	29	423



Fig. 7—Bat (MT FWP)

## FY21 BRUCELLA SUMMARY

Several of our highest volume tests are for *Brucella abortus,* and these also serve our public health mission. The following table represents the *Brucella* tests performed by the Montana Veterinary Diagnostic Laboratory (MVDL). In FY2021, the MVDL performed 115,222 tests for *Brucella abortus* which represented approximately 50% of the MVDL's total testing volume, which includes a robust surveillance program for brucellosis in southwest Montana.

Tests by Month	FPA	BAPA	CF	Card	SPT 1:50	STT 1:50	Rivanol	Total
July	2,712	400	59	21	1	10	0	3,203
August	3,527	252	53	1	4	10	0	3,847
September	10,540	261	43	2	0	9	0	10,855
October	23,701	290	76	0	1	32	0	24,100
November	28,371	335	48	18	0	10	0	28,782
December	17,807	403	136	56	6	22	0	18,430
January	6,342	456	78	0	0	23	0	6,899
February	2,925	333	78	30	0	18	1	3,385
March	3,147	503	117	26	7	17	0	3,817
April	3,094	666	144	26	2	41	0	3,973
May	4,940	414	49	19	3	16	0	5,441
June	1,872	457	89	50	4	18	0	2,490
Total Tests	108,978	4,770	970	249	28	226	1	115,222

- \* FPA: Fluorescent Polarization Assay
- \* BAPA: Buffered Acidified Plate Antigen Test
- \* CF: Complement-Fixation Test
- \* Card: Standard Card Test
- \* SPT: Standard Plate Test
- \* STT: Standard Tube Test

## PROFICIENCY TESTING

ontana Veterinary Diagnostic Laboratory (MVDL) technicians perform routine proficiency testing as a means of maintaining compliance with applicable regulations and assuring the integrity of MVDL testing methods and personnel. The following table summarizes proficiency tests completed in FY2021.

FY2021 MVDL Proficiency Testing Participation	Lab Section	
African Swine Fever virus PCR	Molecular Diagnostics	
Anaplasmosis cELISA	Clinical Serology	
Antibiotic and Bacterial Enumeration	Milk Program	
Avian Influenza virus PCR	Molecular Diagnostics	
Avian Influenza virus AGID/ELISA	Clinical Serology	
Avian Paramyxovirus	Molecular Diagnostics	
Bacterial Identification Terrestrial	Clinical Microbiology	
Brucella canis Sero	Clinical Serology	
Brucella ovis ELISA	Clinical Serology	
Brucella abortus - SPT, BAPA, STT, CF, Riv, CARD, FPA	Clinical Serology	
Chemistry Analysis	Clinical Pathology	
Classical Swine Fever PCR	Molecular Diagnostics	
Foot and Mouth Disease PCR	Molecular Diagnostics	
Equine Infectious Anemia AGID	Clinical Serology	
Electronic Messaging - FMD, PRV, ASF, CSF, IAV, VSV	Information Technology - VADDS	
Endocrinology Analysis	Clinical Pathology	
Feline Leukemia virus SNAP	Clinical Virology	
Feline Coronavirus SNAP	Clinical Virology	
Feline Immunodeficiency virus SNAP	Clinical Virology	
Heartworm ELISA	Clinical Microbiology	
Hematology Analysis	Clinical Pathology	
Johnes ELISA	Clinical Serology	
Johnes PCR, Direct, Individual	Molecular Diagnostics	
Johnes PCR, Pooled	Molecular Diagnostics	
Parisitological Identification	Clinical Microbiology	
Clinical Pathology Quality Control	Clinical Pathology	
Rabies virus DFA	Clinical Virology	
Salmonella PCR	Molecular Diagnostics	
Salmonella Group D and Serotype	Clinical Microbiology	
Urinalysis	Clinical Pathology	
Urine Identification	Clinical Pathology	
Vesicular Stomatitis virus PCR	Molecular Diagnostics	
Vesicular Stomatitis virus CF	Clinical Serology	
Virulent Newcastle Disease virus PCR	Molecular Diagnostics	





Fig. 9—AAVLD logo (AAVLD)

Fig. 10-VLA logo (VLA)

ontana Veterinary Diagnostic Laboratory (MVDL) provides a comprehensive suite of serology test methods, with the majority of tests supporting the Brucellosis surveillance program managed by the Animal Health Bureau of the Department of Live-stock and screening for Equine Infectious Anemia. The following table details the number of individual tests conducted in fiscal years 2020 and 2021 by test type.

Test Type	FY20	FY21
Brucella abortus FPA	69,681	106,695
Brucella abortus BAPA	11,020	15,754
M. avium subsp. paratuberculosis ELISA	4,417	5,712
EIA AGID (total)	4,985	4,966
EIA ELISA (total)	1,723	2,042
Anaplasma cELISA	1,241	1,308
Brucella abortus/suis CF	1,090	966
Brucella ovis ELISA	594	714
CAE/OPP cELISA	174	307
Bluetongue ELISA	1,063	268
Brucella abortus Card	328	247
Brucella abortus STT (1:50)	173	224
Brucella canis RSAT	101	194
Brucella ovis/canis ELISA	0	72
Salmonella Pullorum	735	64
Avian Influenza AGID	139	34
Brucella abortus SPT (1:50)	18	27
Brucella canis 2ME-RSAT	3	23
<i>Brucella abortus</i> FPA (tube)	0	6
Brucella abortus Rivanol	10	1
Brucella abortus RAP	16,116	0
Brueclla abortus STT (1:25)	1	0
EHD AGID	476	0
Serology Total	114,088	139,624

## TEST DATA — VIROLOGY

ontana Veterinary Diagnostic Laboratory (MVDL) provides a broad spectrum of virology related diagnostics. The following table details the number of individual tests conducted in fiscal years 2020 and 2021 by test type. Chronic Wasting Disease is represented in the table below as the testing is performed by the virology lab section.

Test Type	FY20	FY21
Chronic Wasting Disease ELISA	0	8,275
Leptospira (5 Routine Serovars)	1,777	1,448
Bovine Viral Diarrhea Virus ELISA	2,052	1,437
Bovine Leukemia Virus ELISA	966	935
Bovine Herpesvirus 1 SN	1,069	790
Bovine Viral Diarrhea Virus SN	729	600
Bovine Respiratory Syncytial Virus SN	847	539
Parainfluenza-3 HI	808	524
Rabies - Small Animal	472	403
Pseudorabies ELISA	252	260
Leptospira (7 Routine Serovars)	164	152
Heartworm ELISA	72	80
Bovine Viral Diarrhea Virus Isolation	78	74
FeLV/FIV Combo Rapid Immunoassay (SNAP)	89	68
Feline Infectious Peritonitis ELISA	52	57
Vesicular Stomatitis (Ind) SN	33	44
Vesicular Stomatitis (NJ) SN	33	44
Leptospira Pomona MAT	4	35
FELV/FIV/Heartworm Combo Rapid Immunoassay (SNAP)	0	28
Rabies - Large Animal	22	20
Leptospira Fluorescent Antibody	13	16
Neospora caninum ELISA	0	13
West Nile Virus IgM ELISA	17	13
Leptospira grippotyphosa MAT	4	11
Bovine Parainfluenza-3 Virus Fluorescent Antibody	0	9
Bovine Viral Diarrhea Virus Fluorescent Antibody	1	8
Leptospira Icterohaemorrhagiae MAT	9	8
Canine Parvovirus Rapid Immunoassay (SNAP)	9	7
Canine Distemper Virus Fluorescent Antibody	14	3

## TEST DATA - VIROLOGY (CONT'D)

Test Type	FY20	FY21
Canine Parvovirus Fluorescent Antibody	3	3
Feline Leukemia Virus Rapid Immunoassay (SNAP)	9	3
Feline Panleukopenia Virus Fluorescent Antibody	4	1
Leptospira autumnalis MAT	0	1
Leptospira bratislava MAT	0	1
Leptospira hardjo MAT	1	1
Bovine Herpesvirus 1 Fluorescent Antibody	2	0
Bovine Leukemia Virus AGID	59	0
Canine Herpesvirus Fluorescent Antibody	2	0
Leptospira canicola MAT	3	0
Virology Total	9,669	15,911



Fig. 11—Biological Safety Cabinet (Pexels.com)


he Montana Veterinary Diagnostic Laboratory offers a wide range of clinical microbiology services including microorganism isolation and identification. Additional services rendered by the microbiology lab section include antibiotic sensitivity screening and parasite identification. The following table lists the number of microbiology related tests performed in fiscal years 2020 and 2021.

Test Type	FY20	FY21
Campylobacter Culture	1,471	1,466
Aerobic Culture	1,515	1,375
Tritrichomonas foetus Culture	1,094	1,113
Fecal Flotation	793	606
Small Animal Antibiotic Sensitivity	516	441
Salmonella enteritidis Culture	323	347
Additional Isolate - Aerobic	194	301
Gram Stain	205	165
Equine Antibiotic Sensitivity	113	145
<i>Mycoplasma</i> Culture	132	140
Salmonella Culture	226	127
Giardia antigen ELISA	112	94
Brucella Culture	119	88
Cryptosporidia	129	70
Bovine Antibiotic Sensitivity	71	55
Clostridial Rule-Out	0	48
Abortion workup - all species	74	37
Anaerobic Culture	5	28
Dermatophyte Culture	29	27
Direct Microscopic Exam	6	15
Occult Blood Test	10	15
Fungal Culture	11	11
Mastitis Antibiotic Sensitivity	22	10
Ectoparasite Exam	11	6
Acid Fast Exam	0	4
Endoparasite Exam	4	4
Liver Fluke Sedimentation	20	4
Microfilarial identification	3	4
Trichinella - Pepsin Degradation	3	4
Additonal Isolate - Anaerobic	0	3
Coccidia Smear	1	0
Electronic Somatic Cell Count	1	0
Clinical Microbiology Total	<b>7,213</b>	6,753

# TEST DATA MOLECULAR DIAGNOSTICS (PCR)

olecular diagnostics is an emerging area in the field of veterinary diagnostics due to the sensitivity and selectivity of these testing methods. Montana Veterinary Diagnostic Laboratory (MVDL) has a robust molecular diagnostics division that provides diagnostic testing for many potentially high consequence animal pathogens. The following table lists the total number of tests performed in fiscal year 2020 and 2021 within the molecular diagnostics section of the laboratory.

Test Type	FY20	FY21
Tritrichomonas foetus Individual PCR	1,828	1,669
Tritrichomonas foetus Pooled PCR	1,499	1,510
Salmonella enteritidis PCR Screen	1,024	1,061
M. avium subsp. paratuberculosis PCR	518	452
M. avium subsp. paratuberculosis Pooled PCR	247	439
Avian Influenza A Matrix	1	103
Bovine Rotavirus / Coronavirus Multiplex PCR	121	75
Bovine Viral Diarrhea Virus Pooled PCR	93	62
<i>E. coli</i> K99 PCR	12	20
Bovine Viral Diarrhea Virus Individual PCR	27	14
Rabbit Hemorrhagic Disease Virus PCR	0	3
Avian Paramyxovirus-1 Matrix PCR	1	1
Foot-and-Mouth Disease PCR	2	1
African Swine Fever PCR	130	0
Avian Influenza H5	1	0
Avian Influenza H7	1	0
Classical Swine Fever PCR	2	0
Molecular Diagnostics Total	5,507	5,410



## TEST DATA CLINICAL PATHOLOGY

linical pathology at the Montana Veterinary Diagnostics Laboratory (MVDL) helps aid in disease diagnosis, treatment, and prevention via laboratory testing of blood and other biological fluids for a wide range of large and small animals. The following table lists the total number of tests performed in fiscal years 2020 and 2021 within the clinical pathology section of the laboratory (table continues on next page).

Test Type	FY20	FY21
Small Animal Chemistry Panel (canine)	936	1,132
Small Animal Complete Blood Count	996	1,063
Canine Clinical Profile	645	712
Large Animal Chemistry Panel	373	446
Canine Thyroid Panel	331	407
Large Animal CBC/Differential	377	323
Small Animal Chemistry Panel (feline)	249	296
Canine Total T4	218	282
Large Animal Profile	300	265
Urinalysis	288	249
Total T4	217	237
Cortisol	177	221
Phenobarbital	126	133
Feline Clinical Profile	116	127
ACTH Stimulation	192	120
Dexamethasone Suppression	189	95
PLI	56	81
Thyroid Panel	63	59
Feline Infectious Anemia	59	57
Feline Profile	53	54
Nitrate	55	44
Canine Health Screen	24	40
ALT	16	37
Cholesterol	17	37
Free T4	66	37
Fluid analysis	31	36
Clin Path comment	14	31
Small Animal Hepatic Panel	16	28
Small animal Pre-anesthetic Panel	13	27
Small Animal Renal Panel	18	23
Prothrombin Time	14	17
Activated Partial Thromboplastin Time	16	16

# CLINICAL PATHOLOGY (CONT'D)

Test Type	FY20	FY21
Bile Acids	29	30
Total T3	6	15
Coombs	4	9
Electrolytes	22	9
Equine Fitness Profile	4	9
Expanded Electrolytes Pan	2	9
Feline Geriatric Panel	4	9
Feline Health Screen	18	9
Large Animal Health Scree	6	8
TSH	9	8
Blood Count	5	6
Equine IgG	4	4
Fibrinogen (Heat Precipitation)	1	3
Magnesium	4	3
Bovine IgG	7	2
Calcium	5	2
Canine Endocrine Panel	1	2
CSF analysis	4	2
Feline Anemia Panel	4	2
Phosphorous	3	2
Reticulocytes	0	2
Amylase	1	1
Direct Bilirubin	1	1
Gamma-glutamyl Transferase	3	1
Glucose	0	1
Albumin	3	0
ALP	1	0
AST	2	0
BUN	3	0
Creatine Kinase	3	0
Creatinine	3	0
Globulin	1	0
Individual Chemistry Tests	27	0
Potassium	4	0
Sodium	4	0
Total Bilirubin	2	0
Total Protein	2	0
Urinalysis with Culture/Sensitivity	102	0
Clinical Pathology Total	6,565	6,881

## TEST DATA — HISTOLOGY

he histology section of the laboratory provides sample processing for microscopic evaluation of tissues by pathologists. Histochemical stains help identify specific tissue and cellular components. The following table reports the number of cases that included routine (H&E) histologic processing and the number of individual special stains prepared during fiscal years 2020 and 2021.

Test Type	FY20	FY21
Hematoxylin & Eosin (number of cases)	2,095	2,082
CWD Tissue Processing	162	336
Duplicate H&E	12	220
Acid Fast (Ziehl Neelsen)	39	95
Gram (Brown & Brenn) HC	61	67
Giemsa	31	55
GMS	27	44
Masson's Trichrome	15	20
Acid Fast (Fite's)	9	19
Decalcification/ keratin treatment	25	16
Purl's Prussian Blue	8	14
Warthin-Starry	15	14
PAS	40	9
Von Kossa	10	8
Gram (Brown and Hopps)	2	3
Melanin Bleach	12	3
Rhodanine	1	2
Alcian Blue	2	1
Mucicarmine	0	1
Steiner & Chapman	3	1
Van Gieson	1	1
Additional per slide	36	0
Congo Red	6	0
Fontana Masson	2	0
Gimenez	1	0
Hallâs Bilirubin HC	3	0
Luxol Fast Blue	1	0
Macchiavello	1	0
Toluidene Blue	14	0
Histology Total	2,634	3,011

he Montana Veterinary Diagnostic Laboratory offers a full spectrum of pathology services including large and small animal necropsies, abortion investigation, cytology, histopathology for surgical biopsies and necropsies, and other ancillary testing. Our board certified pathology staff is always available for consultation upon request. The following table shows a summary of pathology services performed in fiscal years 2020 and 2021.

Service	FY20	FY21
Histopathology (biopsy/mail-in)	1,965	1,991
Cytology	312	303
Necropsy (Livestock)	98	98
Neonatal Diarrhea Panel	104	68
Necropsy (Other Species)	83	55
Case Material Return	32	31
Insurance/Legal case (hourly fee)	10	21
Spinal Cord Removal (Large Animal)	1	3
Spinal Cord Removal (Small Animal)	3	1
After Hours Carcass Receiving	1	0
Pathology Total	2,609	2,571





Montana Veterinary Diagnostic Laboratory 1911 West Lincoln Street Bozeman, MT 59718 Phone: 406-994-4885 FAX: 406-994-6344 <u>http://liv.mt.gov/Diagnostic-Lab</u>